# **Georgia Unique ID**entifier for Education (GUIDE) – Introduction

Patricha Miller August 20, 2019





### Today's Agenda

- What is a GTID?
- Importance of the GTID.
- What are the identity elements used to get a GTID?
- Name Processing Rules.
- What is a Claim?
- What is GUIDE?
- GUIDE Messages and Help.
- Where are GUIDE Documents located?
- Still need help?
- Questions?



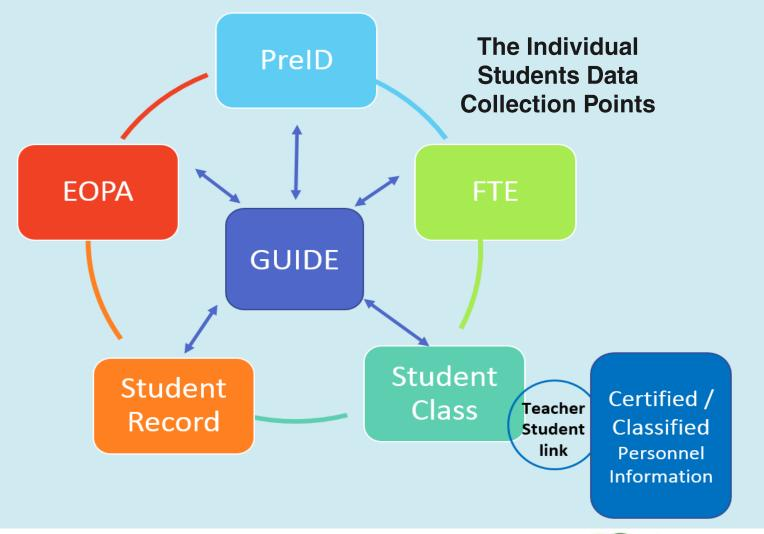
# What is a GTID?

- GTID is the Georgia Testing Identifier.
- 10-digit randomly assigned number
- Does not change throughout the student's PK-12 education.
- Must be used during all collections when reporting student information to make sure the student identity data matches.
- Must be used for all reports and files on the student submitted to the GaDOE.
- Must be used on all printed and electronic transcripts and report cards.



### Importance of the GTID

The GTID is used in all collections when reportin student information to the Georgia Department of Education (GaDOE).





# What are the Identity Elements Used to Get a GTID?

### **GUIDE Identity Elements**

**First Name** 

Middle Name

**Last Name** 

Gender


SSN

**Birth Month** 

**Birth Day** 

**Birth Year** 





Check with your Student Information System (SIS) to see if you can scan a copy of these important documents and store them as attachments to the student's record.

Identity elements make a student unique and should not change. This data is referenced on legal documents (birth certificate, SSN card, and court documents).

#### Reference rules:

SBOE Rule <u>160-5-1-.28</u> SBOE Rule <u>160-5-1-.07</u> O.C.G.A. § <u>20-2-150</u>



### **Name Processing Rules**

FY2020 GUIDE Resources - <a href="https://www.gadoe.org/Technology-Services/Data-Collections/Pages/FY2020-GUIDE-Resources.aspx">https://www.gadoe.org/Technology-Services/Data-Collections/Pages/FY2020-GUIDE-Resources.aspx</a>



→Technology Services →Technology Services →Data Collections →FY2020 GUIDE Resources

#### General Information

#### Data Collection Documentation

Data Collection Overview

Data Conference

GaDOE Name Processing Rules

Georgia dent Data Privacy, Accessibility, and Transparency Act

## Other rules in the document, like

 Last name should not have comma or suffix (Smith, Jr.)

### **FY2020 GUIDE Resources**

Name: no complex characters like: Reneé, Bjørg, Fríða, or Анастасия (Anastasia in Belarus)

The GUIDE system is used by district and school personnel to generate unique IDs for all of Georgia's public school students in grades KK - 12.

### **GUIDE Resources**

- GUIDE Data Element Detail
  GUIDE FAQ's
  - GaDOE Name Processing Rules
  - How to Translate a Foreign Birth Certificate
  - Student Identity Data Reminders

Prior year GUIDE resources

## Only special characters in a name are:

- hyphen (Sanchez-Garcia),
- space (Smith Jones),
- period (Jill St. John), and
- single quote (La'Mont or O'Brien)



### What is a Claim?

A claim occurs when a user updates the school assignment for a student. The school assignment is called the *Last District To Update* and is displayed at the bottom of the *View Student Detail* page.

# Importance of a Claim?

- No history found in SLDS
- New school won't know the student was receiving special services
- Testing and/or qualification to get special service is very time consuming. So failure to positively identify a student can have a huge impact on workload.

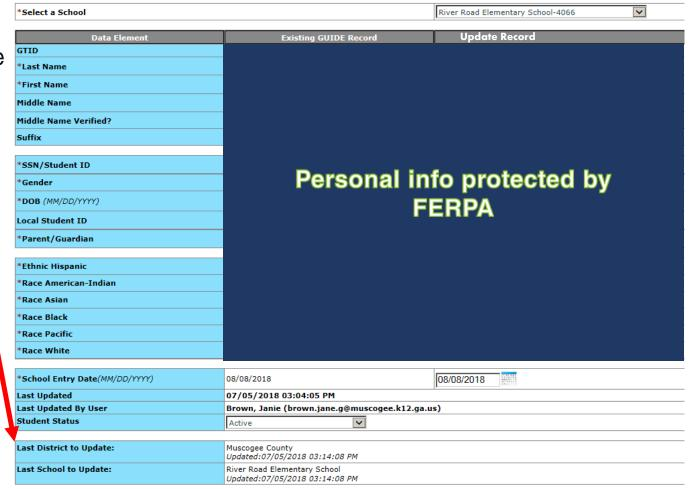
#### **View Student Detail**

This page displays detailed student information and provides the ability to claim a student or edit a student's GUIDE record. Required fields are noted in red with \*.

To claim a student or to edit a GUIDE record, you must first select the school.

Claim: To claim this student, select the new school of enrollment and enter the School Entry Date. When you are ready to submit, press the Claim button.

Update: To edit this student's identity data, enter your changes into the fields below. When you are ready to submit your changes, press the Update button.





### **GUIDE**



GUIDE is an electronic data system for the creation, tracking, and maintenance of the GTID.



The State Board of Education (SBOE) has passed a rule that says the Department of Education (DOE) shall provide an electronic data system for the creation, tracking, and maintenance of the GTID. GUIDE fulfills the requirements of State Board Rule 160-5-1-.07 STUDENT AND STAFF DATA COLLECTIONS.



Each student enrolling or enrolled in a publicly funded PK-12 Georgia school or program shall be assigned a Georgia Testing Identifier (GTID). The GTID assigned to a student is the student's unique identifier that shall not change. Students can only be assigned one GTID.



### **Getting Familiar with GUIDE Messages**



Georgia Unique IDentifier for Education (GUIDE)
You have New Message(s)

Current Login: Patricha Miller(pmiller@doe.k12.ga.us)



#### Main Menu

Search / Update / Claim

Add Single Student

File Upload

Discrepancy Resolution

Near Match Resolution

Request Additional Pseudo Numbers

Home

#### LOG OUT

#### Reports

Error Report

Download IDs

Claimed OUT Report

Claimed IN Report

Transmission Verification

Sp. Ed. History Report

EL History Report

#### Current Documentation

**GUIDE FILE LAYOUT** 

GUIDE DATA ELEMENT DETAIL

**GUIDE Coordinators List** 

**GUIDE FAQs** 

Click on 'You have New Message(s) to display Messages.



## **Getting Familiar – GUIDE Messages**

### Welcome to Guide

08-14-2019

Complex characters are causing file upload failure in Student Class. If you are getting a file upload failure (and no email stating the reason for the failure)in
Student Class, extract all your active students and upload to GUIDE. We have put an error in GUIDE, E1336, that will tell you what students have these
complex or invalid special characters in their name. Fix the name in your SIS and re-upload to GUIDE and SC.



### **Getting Familiar – GUIDE Help**

Current Login: Patricha Miller(pmiller@doe.k12.ga.us)



Georgia Unique IDentifier for Education (GUIDE)

You have New Message(s)

elect This District

#### Main Menu

Search / Update / Claim Add Single Student File Upload Discrepancy Resolution Near Match Resolution Request Additional Pseudo Numbers

Home LOG OUT

#### Reports

Error Report
Download IDs
Claimed OUT Report
Claimed IN Report
Transmission Verification
Sp. Ed. History Report
EL History Report

#### **Current Documentation**

GUIDE FILE LAYOUT
GUIDE DATA ELEMENT DETAIL
GUIDE Coordinators List
GUIDE FAQS

 GUIDE has a very in-depth Help File

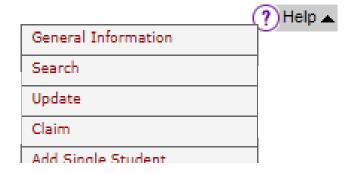
- From the GUIDE main sereen, click on ? Help ▼
- You can select specific topics including but not limited to
  - Discrepancy Resolution
  - Error Report which includes the error definition and possible solution.
  - GUIDE Provisioning

Update Claim Add Single Student File Upload Discrepancy Resolution Near Match Resolution Request Add'l Pseudo Numbers Error Report Download IDs Claimed OUT Report Claimed IN Report Transmission Verification Sp. Ed. History Report EL History Report File Lavout Data Element Detail Best Practices **GADOE** Guidelines Student Name Suffixes Update PII GUIDE Provisionina

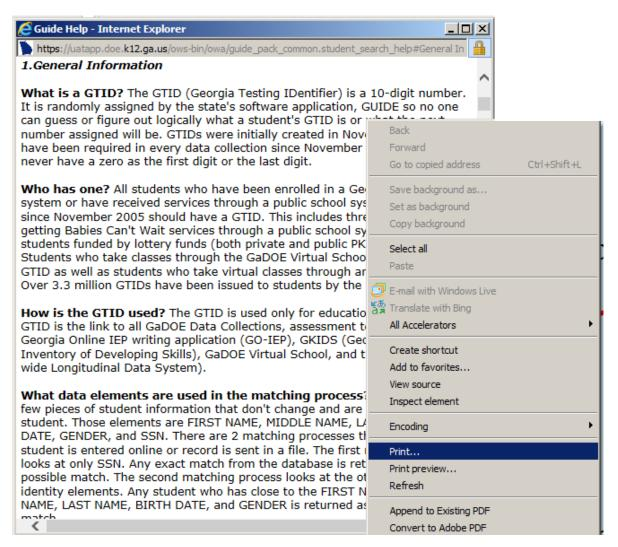


### **GUIDE Help (Continued)**

- Select General Information and
- the entire Help File will open.



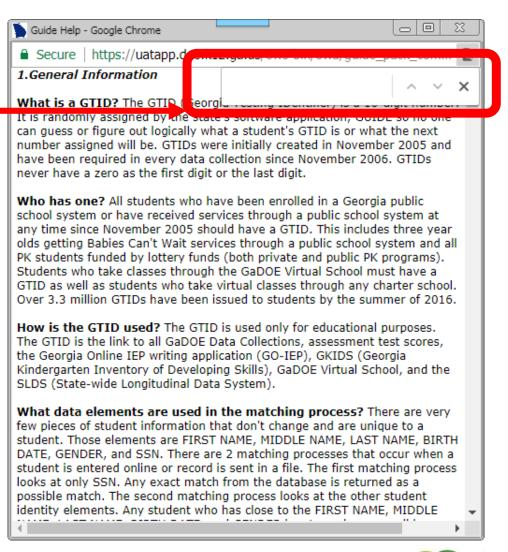
- Right click in the Help File to print a hardcopy or print to PDF.
- You can also click 'Select All' to copy and paste to a word document.





# Getting Familiar – Help (Continued)

 After you have selected a topic you click inside the GUIDE Help screen and select Ctrl/f on your keyboard, a find box will come up allowing you to search the help file for specific information, keywords, errors, discrepancies, etc.





### **GUIDE Documents (Continued)**



#### Main Menu

Search / Update / Claim

Add Single Student

File Upload

**Discrepancy Resolution** 

Near Match Resolution

Request Additional Pseudo Numbers

Home

#### LOG OUT

#### Reports

Error Report

Download IDs

Claimed OUT Report

Claimed IN Report

Transmission Verification

Sp. Ed. History Report

EL History Report

#### **Current Documentation**

**GUIDE FILE LAYOUT** 

GUIDE DATA ELEMENT DETAIL

**GUIDE Coordinators List** 

GUIDE FAQs NEW

### **Current Documentation**

- GUIDE File Layout The File Layout is like a map.
   The layout lists each data element collected, the order in which they are collected, and contains all of the edit rules for errors, discrepancies, and warnings.
- **GUIDE Data Element Detail** The Data Element Detail is like a data dictionary. Each data element collected is described in detail.
- GUIDE Coordinators List A list of GUIDE District Coordinators for the State of Georgia.
- GUIDE FAQs Answers to frequently asked questions.



### **Summary of Today's Presentation**

- GTID is a unique, unchangeable, 10-digit randomly assigned number assigned on a permanent basis to each student enrolled in a publicly funded K-12 Georgia school or program.
- GTID is important because it uniquely identifies a student and is used to link all the students in all data collections.
- Identity elements used in GUIDE are the elements which to uniquely identify a student. They are: First Name, Middle Name, Last Name, Gender, SSN, Birth Month, Birth Day, and Birth Year.
- GUIDE is the electronic data system used for the creation, tracking, and maintenance of the GTID.
- The GUIDE Help File provides information on every part of GUIDE including errors and warnings.
- Documents for GUIDE can be found at gadoe.org and inside GUIDE.
- Contact the Helpdesk at <a href="mailto:dticket@doe.k12.ga.us">dticket@doe.k12.ga.us</a> or 1-800-869-1011.
- Remember you are part of a team.

